# estpassport Q&A



La meilleure qualité le meilleur service

http://www.testpassport.fr Service de mise à jour gratuit pendant un an Exam : 070-484

Title : Essentials of Developing

Windows Store Apps using

C#

Version: DEMO

## 1.DRAG DROP

You are planning the architecture of a new Windows Store style e-commerce app. You need to maximize reusability by breaking app components into logical layers.

To which logical layers should you assign the components? (To answer, drag the appropriate components to the correct layers in the answer area. Each component may be used once, more than once, or not at all. You may need to drag the split bar between panes or scroll to view content.)

XAML files for the user interface
Database that stores information about a purchase
User interaction that is tracked by capturing gestures
Components that retrieve product information from the data store
Workflow rules that establish how a purchase transaction notifies the distribution warehouse for shipping

# Answer Area

Layer	Component
Presentation	
Business	
Data	

.....

## Answer:

Database that stores information about a purchase

User interaction that is tracked by capturing gestures

Answer Area		
Presentation	XAML files for the user interface	
Business	Workflow rules that establish how a purchase transaction notifies the distribution warehouse for shipping	
Data	Components that retrieve product information from the data store	

# 2.DRAG DROP

You are developing a Windows Store app.

The app will use a model that is defined by using the following code:

```
public class Customer
{
   private string fName;
   private string lName;
   public Customer(string first, string last)
   {
      this.fName = first;
      this.lName = last;
   }
   public string FirstName
   {
      get { return fName; }
      set { fName = value; }
   }
   public string LastName
   {
      get { return lName; }
      set { lName = value; }
   }
}
```

You need to create a class to represent a collection of Customer objects. The class will be used for data binding. The solution must ensure that if changes are made to the objects of the class, a notification will be sent to the user interface (UI) controls to which the collection is bound.

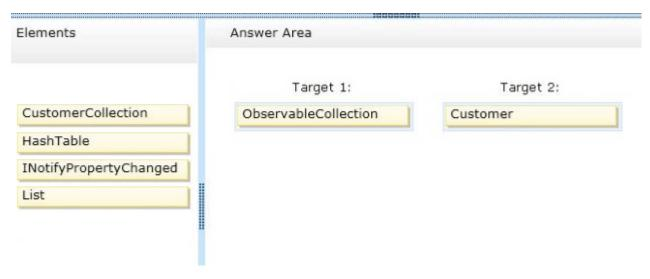
You have the following signature:

public classCustomerList: Target 1<Target 2>

Which elements should you include in Target 1 and Target 2 to complete the signature for the collection class? (To answer, drag the appropriate elements to the correct targets. Each element may be used once, more than once, or not at all. You may need to drag the split bar between panes or scroll to view content.)



#### Answer:



#### **Explanation:**

\* In C# and Visual Basic, the generic ObservableCollection<T> class is a good collection choice for data binding, because it implements the INotifyPropertyChanged and INotifyCollectionChanged interfaces.

#### 3 HOTSPOT

A class named AccountViewModel includes a property named Name that will be bound to a control.

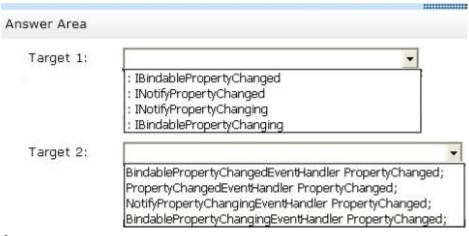
The Name property will occasionally be updated programmatically. The updated values must be reflected in the bound control. You need to implement the interface so that the AccountViewModel class can inform WinRT when there is a new value to display.

You have the following code:

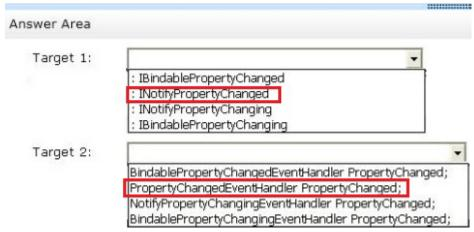
```
class AccountViewModel Target 1
{
  public string Name
  {
    get ...
    set ...
}
  protected void OnPropertyChanged (string name)...
  public event Target 2
  private string _name;
}
```

Which code snippets should you insert in Target 1 and Target 2 to complete the code? (To answer, select the correct code snippet from each drop-down list in the answer area.)





#### Answer:



## **Explanation:**

\* INotifyPropertyChanged

The INotifyPropertyChanged interface is used to notify clients, typically binding clients, that a property value has changed.

\* PropertyChangedEventHandler

#### Example:

```
// This is a simple customer class that
// implements the IPropertyChange interface.
public class DemoCustomer: INotifyPropertyChanged
{

// These fields hold the values for the public properties.
private Guid idValue = Guid.NewGuid();
private string customerNameValue = String.Empty;
private string phoneNumberValue = String.Empty;

public event PropertyChangedEventHandler PropertyChanged;

// This method is called by the Set accessor of each property.
// The CallerMemberName attribute that is applied to the optional propertyName
```

// parameter causes the property name of the caller to be substituted as an argument.

4. You are developing a Windows Store app. You need to create a certificate to sign the app in a test environment.

Which tool or tools should you use?

- A. The Authorization Manager snap-in
- B. The Certification Authority console
- C. Microsoft Visual Studio 2013
- D. The Security Templates snap-in

Answer: B

5. You are developing a Windows Store app. You need to ensure that the app meets the requirements for Windows Store certification.

Which requirement must be met?

- A. The app must encrypt all personally identifiable information.
- B. The app must have a short name and a long name.
- C. The trial functionality must resemble the actual functionality of the app.
- D. The app must conform to the rating system E, Y-7, Y-14, MA.

Answer: C